## FRIGIDAIRE

# Home Comfort

FRS093LS1



FRS093LW11 Indoor





FRS093LC11 Outdoor

## Signature Features

## **Effortless™ Temperature** Control

Our air conditioners maintain the preset room temperature, so you will remain comfortable at all times.

#### **Remote Control**

Allows you to precisely control the temperature and fan speed from across the room.

#### Ready-Select™ Controls

Easily select options with the touch of a button.

#### Effortless™ Clean Filter

Our anti-microbial filter cleans the air, removing harmful bacteria.

# Ductless Mini-Split Air Conditioner

#### Product Dimensions Evaporator (Indoor) Model

 Height
 10-7/16"

 Width
 31-1/8"

 Depth
 7-11/16"

#### Product Dimensions Condenser (Outdoor) Model

 Height
 21-1/4"

 Width
 30-3/4"

 Depth
 9-7/8"

#### More Easy-To-Use Features

#### **Energy and Cost Savings**

A split system helps avoid the energy losses that normally come with ductwork. This loss can amount to up to 40% due to leaks, tears and long lengths.

#### Multi-Speed Fan

Features three different fan speeds, for more cooling flexibility.

#### Sleep Mode

Quiet operation keeps you cool without keeping you awake. Plus, Sleep Mode gradually increases room temperature after being activated.

#### **Quickly Cools**

Turbo Mode for that quick cool-down when you first turn it on

#### **Comfort Control Design**

Easily control the direction of your cool air, wherever your unit is.

#### **Effortless™ Restart**

Automatically resumes operating at its previous settings when power is restored to your unit.

#### 24 Hour On/Off Timer

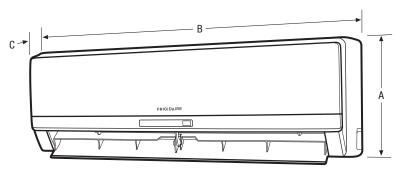
Performance	BTUs
Cool	9,000

<sup>1</sup>Photo may not represent actual model.

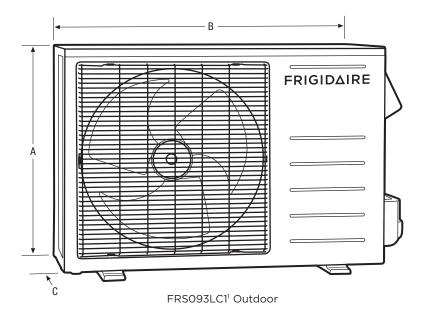
### **FRIGIDAIRE**

Model Numbers	
System Model Number	FRS093LS1
Indoor Unit Part Number	FRS093LW1
Outdoor Unit Part Number <sup>1</sup>	FRS093LC1
	FR3093ECI
Performance	
BTU (Cool)	9,000
Cooling Area (Sq. Ft.)	425
SEER (Air Conditioner)	13
Inverter Technology	
Electrical	
Volts	DC 35V
Amps (Cool) Indoor/Outdoor	0.7/7.6
Watts (Cool) Indoor/Outdoor	20/780
Fuse (Amps) Indoor/Outdoor	13.5/15
Features	
Controls	Ready-Select™ Controls
Fan Speeds (Cool/Fan)	3/3
Low Voltage Start-Up	Yes
Turbo Fan	Yes
Auto Fan	Yes
Energy Saver	Yes
Sleep Mode	Yes
24 Hour On/Off Timer	Yes
Remote Control	Full-Function
Air CFM (High/Med/Low) Indoor	341/270/217
Air Direction Control (Vert./Horz.)	Yes/Yes
Air Discharge (Full-Width)	Bottom
Filter Type	Antimicrobial Mesh
Filter Access	Slide-Out
Air Direction Control - Horizontal	Manual
Air Direction Control - Vertical	Swing
dB (Indoor) (High/Med/Low)	42/36/29
dB (Outdoor)	55
Warranty <sup>2</sup>	Yes
Included Accessories	
Drain Kit (Outdoor Unit)	Yes
Installation Plate (Indoor Unit)	Yes
Line Set (Indoor Unit)	Yes
Remote Holder (Indoor Unit)	Yes
Certifications	
ENERGY STAR*	
Performance	ARI
Specifications	
Refrigerant	R410a
Shipping Weight (Approx.)	77

¹Includes 16.4 ft. line set.



FRS093LW11 Indoor



NOTE: For planning purposes only. Always consult local and national electric codes. Refer to Product Installation Guide for detailed installation instructions on the web at frigidaire.com.



Product Dimensions	
Indoor -	
A-Height	10-7/16"
B-Width	31-1/8"
C-Depth	7-11/16"
Max. Wall Thickness	18"
Outdoor -	
A-Height	21-1/4"
B-Width	30-3/4"
C-Depth	9-7/8"

'Illustration may not represent actual model.

All refrigeration and electrical work must be performed by a certified and licensed refrigeration technician for full parts and labor warranty validation. Insulated line sets and control wires are required and available for Frigidaire split systems in 16.4 ft. length. Each line set is equipped with flare nuts on both ends. Each system requires one line set for each indoor unit installed.

Accessories information available on the web at **frigidaire.com** 

<sup>&</sup>lt;sup>2</sup>Warranty 5 year sealed system/1 year full parts and labor.

## Ductless Mini-Split System Air Conditioners Servicer Technical Data Sheet

# FRIGIDAIRE

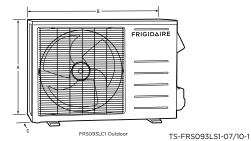
## FRS093LS1

POWER	
Circuit Amps	13.6 A
Maximum Fuse Size	15 A
CAPACITIES	
Cooling	9,000 Btu
Amps	7.3 A
Watts	780 W
Min/Max Cooling	n/a
SEER	13.0
EER	14.8422
Low Ambient Temperature	17° C-43° C (62° F~109° F)
Voltage/Frequency/Phase	115V/60Hz/1P
Dehumidification	2.0 PT/H
INDOOR UNIT	
Sound Rating	42/36/29 dB(A)
Net Weight	17 lb
Shipping Weight	22 lb
Dimensions (H x W x D)	10.43" × 31.1" × 7.68"
Full Loaded Amps	0.7 A
Number of Fan Speeds	3
Fan Type	cross flow
RPM at High Speed)	1250 rpm
Motor Watts	20 W
Full Loaded Amps	0.7 A
Coil Type	aluminum fin & copper pipe
Fin Type	Hydrophilic aluminium
Pipe Type	innergroove copper pipe
Fin Rows (FPI)	2
Tube Diameter	¢ 7 mm (9/32")
Drain Connection Size	¢ 15.4 mm (3/5")
FEATURES	
Controls	electronic
Remote Control	Icd wireless
Temperature Control	17-30° C
Timer	24 hr
Air Louvers	1 pieces
Horizontal	manual
Vertical	swing
Low Voltage Restart	yes
Self-Diagnosis	yes
Quiet Operation	yes
Air Filter	washable, anti-mold
COMPRESSOR	EA108X1C-1FZDU1
Controls	rotary
Remote Control	7.46
Temperature Control	40.3

REFRIGERANT SYSTEM		
Refrigerant	R410A	
Ounces	37.04	
Control	capillary	
Lineset	16.4 ft	
Maximum Height	26 ft	
Maximum Line length	65.6 ft	
Discharge Vapor Line (od)	Φ 8 mm (5/16")	
Suction (od)	Φ 12.7 mm (1/2")	
OUTDOOR UNIT		
Sound rating	≤ 55 dB (A)	
Net Weight	67 lbs	
Shipping Weight	72 lbs	
Dimensions (H x W x D)	21.26" x 30.71" x 9.84"	
Recommended Fuse	15 A	
Minimum Amps	0.7 A	
Running Current	7.3 A	
Fan Type	Axial	
Fan Diameter/Number of Speeds	15.79"-1	
Drive Type	asynchronous	
Motor Watts	77 W	
Number of Poles and RPM	6-880 rpm	
CFM (High)	1058	
Coil Type	aluminum fin & copper pipe	
Fin Type	Unhydrophilic aluminium	
Pipe Type	innergroove copper pipe	
Fin Rows (FPI)	2	
Tube Size	¢ 7 mm (9/32")	
OPERATING RANGE	Indoor Air	
	intake temp	
Cooling	32.2° C db/wb	
	22.8° C db/wb	
Heating	21° C db/wb	
	15° C db/wb	
	Outdoor Air	
	intake temp	
Cooling	43.3° C db/wb	
	25.6° C db/wb	
III - Air -	18° C db/wb	
Heating		
Heating	12° C db/wb	
HEATING		
HEATING	12° C db/wb	
HEATING Total Capacity (BTU)	12° C db/wb  ?? Btu	
HEATING Total Capacity (BTU) HSPF	12° C db/wb  ?? Btu ??	
HEATING Total Capacity (BTU) HSPF Amps	12° C db/wb  ?? Btu  ?? ??	
HEATING Total Capacity (BTU) HSPF Amps Max Amps	12° C db/wb  ?? Btu  ??  ??  ?? A	

PRODUCT DIMENSIONS		
Indoor -		
A - Height	10-7/16"	
B - Width	31-1/8"	
C - Depth	7-11/16"	
Max. Wall Thickness	18"	
Outdoor -		
A - Height	21-1/4"	
B - Width	30-3/4"	
C - Depth	9-7/8"	





## Ductless Mini-Split System Air Conditioners Submittal Sheet

# FRIGIDAIRE.

## FRS093LS1

Job:	Reference:	Construction:
Location:	_ Approval:	Unit Number:
Engineer:		Drawing Number:
Submitted to:	Submitted by:	

POWER	
Circuit Amps	13.6 A
Maximum Fuse Size	15 A
CAPACITIES	
Cooling	9,000 Btu
Amps	7.3 A
Watts	780 W
Min/Max Cooling	n/a
SEER	13.0
EER	14.8422
Low Ambient Temperature	17° C-43° C (62° F~109° F)
Voltage/Frequency/Phase	115V/60Hz/1P
Dehumidification	2.0 PT/H
INDOOR UNIT	
Sound Rating	42/36/29 dB (A)
Net Weight	17 lb
Shipping Weight	22 lb
Dimensions (H x W x D)	10.43" x 31.1" x 7.68"
Full Loaded Amps	0.7 A
Number of Fan Speeds	3
Fan Type	cross flow
Motor Watts	20 W
Full Loaded Amps	0.7 A
COMPRESSOR	EA108X1C-1FZDU1
T	rotary
Туре	
Amps	7.46 A

OUTDOOR UNIT	
Sound Rating	≤ 55 dB (A)
Net Weight	67 lb
Shipping Weight	72 lb
Dimensions (H x W x D)	21.26" x 30.71" x 9.84"
Recommended Fuse	15 A
Minimum Amps	0.7 A
Running Current	7.3 A
Drive Type	asynchronous
Motor Watts	77 W
CFM (high)	1058
FEATURES	
Controls	electronic
Remote Control	Icd wireless
Temperature control	17-30° C
Timer	24 hr
Air Louvers	1 pieces
Horizontal	manual
Vertical	swing
Low Voltage Restart	yes
Self-Diagnosis	yes
Quiet Operation	yes
Air Filter	washable, anti-mold
REFRIGERANT SYSTEM	
Refrigerant	R410A
Ounces	37.04
ineset	16.4 ft
Maximum Height	26 ft
i laxiii latii i leigite	65.6 ft
	00.010
Maximum Line length Discharge Vapor Line (od)	Φ 8 mm (5/16")
	65.6 ft

PRODUCT DIMENSIONS		
Indoor -		
A - Height	10-7/16"	
B - Width	31-1/8"	
C - Depth	7-11/16"	
Max. Wall Thickness	18"	
Outdoor -		
A - Height	21-1/4"	
B - Width	30-3/4"	
C - Depth	9-7/8"	

